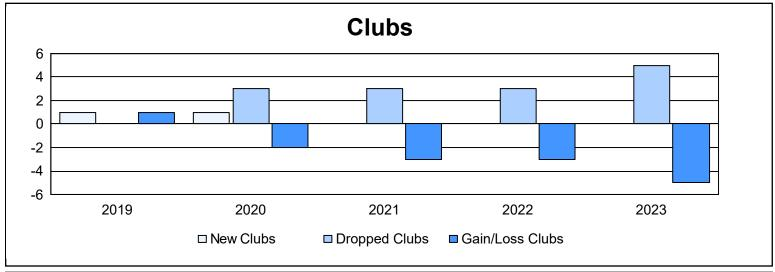
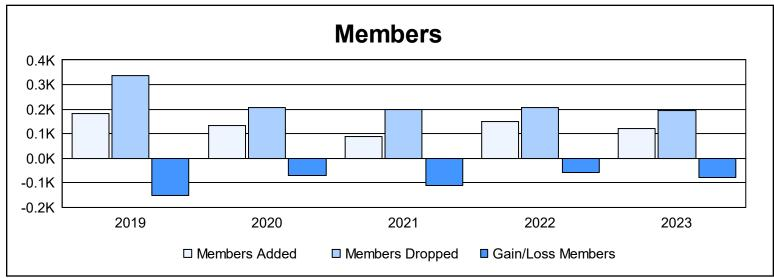
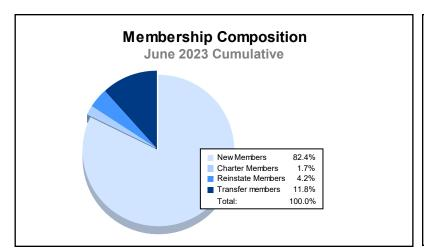
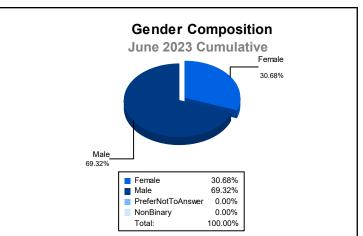
District 105CE As of June 2023 Cumulative

Year	New Clubs	Dropped Clubs	Gain/ Loss Clubs	New Members	Charter Members	Reinstate Members	Transfer Members	Total Member Added	Total Members Dropped	Gain/ Loss Members
2018-2019	1	0	1	135	24	5	19	183	336	-153
2019-2020	1	3	-2	84	30	4	16	134	206	-72
2020-2021	0	3	-3	66	6	7	11	90	200	-110
2021-2022	0	3	-3	137	1	3	7	148	205	-57
2022-2023	0	5	-5	98	2	5	14	119	196	-77
Average	0	3	-2	104	13	5	13	135	229	-94









MBR0065 Page 2 of 2 5/10/2024 0:28:59PM